Instructor/TA Info

Instructor Information

Name: Barbara Smith Office Location: 340-M MCKB Office Phone: 801-422-8396 Email: Barbara_smith@byu.edu

TA Information

Name: Rylie Davies Office Hours: Only By Appointment Email: rdclayton2020@gmail.com

Name: Abby Cook Office Location: MCKB Email: abigail_cook@byu.edu

Course Information

Description

This course gives foundational information regarding inclusion of students with disabilities in the general education classroom. Teachers will become prepared to teach diverse students who may need different strategies and accommodations.

Prerequisites

None

Materials

	Item	Price (new)	Price (used)
??``` ````	<u>What Every Teacher Should Know About Adaptations</u> - <i>Optional</i> by Carter, N	24.99	18.75
??``` ```	<u>Teaching in Today's Inclusive Classrooms 3E</u> - <i>Required</i> by Gargiulo, R	165.00	123.75

Learning Outcomes

Learning Difficulties and Accommodations

Analyze student's learning difficulties and plan appropriate accommodations.

. .

. .. .

. ...

Special Needs Learning Characteristics

Describe learning characteristics of special needs students.

Assessment Plans and School Support

Develop assessment plans to evaluate students' progress and collaborate with school experts to support student learning.

Collaboration

Collaboration: Candidates work effectively with parents, professionals, paraprofessionals, and others in the school and community to help students with disabilities achieve their IEP goals.

Interpersonal Relations

Interpersonal Relations: Candidates work with students, parents, professionals, paraprofessionals, and others in the school and community with kindness and respect regardless of their diverse backgrounds.

Professional Practice

Professional Practice: Candidates fulfill all duties and assignments, comply with all education laws and policies, and continue to improve professional practice.

Grading Scale

Grades	Percent
А	93%
A-	90%
B+	87%
В	83%
B-	80%
C+	77%
С	73%
C-	70%
D+	67%
D	63%
D-	60%
Ε	0%

Grading Policy

Assignments submitted on or before the due date may earn full points. Assignments submitted after the due date will have a 10% per day deduction. Exceptions to this policy will need to be cleared with the instructor in advance of the due date.

Participation Policy

This course is designed to be an exploration of special education for teachers who will be in general education classrooms. It is comprised of many learning activities and assignments, which help to facilitate knowledge and skill development for class members. Points are earned by being in each class and participating in the activities and discussions along with classmates. It is important that we create a respectful and congenial atmosphere so that all feel safe and comfortable.

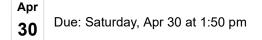
Attendance Policy

Successful students attend all classes. They arrive on time and stay until class is dismissed. Points are earned by being in each class and participating in the activities and discussions. If you need to miss a class please notify the instructor. Assignments due that day should still be submitted before class begins in order to be eligible to earn maximum points.

Assignments

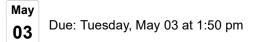
Assignment Descriptions

Chapter 3 Study Guide



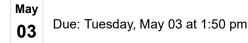
As you read chapter 3, takes notes (can be numbered, bullet points, etc.) and submit them via LS. These notes should be in depth enough that someone who had not read the chapter could get a well-rounded understanding of the chapter from reading your notes. (5 points)

Chapter 5 Study Guide



As you read chapter 5, takes notes (can be numbered, bullet points, etc.) and submit them via LS. These notes should be in depth enough that someone who had not read the chapter could get a well-rounded understanding of the chapter from reading your notes. **(5 points)**

Chapter 1 Quiz



RTI: (Part 1) AN OVERVIEW

May 03 Due: Tuesday, May 03 at 1:50 pm

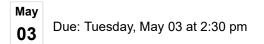
Teacher candidates will complete the IRIS online modules and submit answers to the **assessment** and **wrap-up questions** at the end of the Assessment section of the module. To begin each module access http://iris.peabody.vanderbilt.edu/

- 1. Click on "Resources" then "IRIS Resource Locator"
- 2. In the topics column click on "RTI (Includes Early Intervening)"
- 3. Click on "Modules"
- 4. Then click on "RTI (Part 1) An Overview."

Work through each phase of the module (from the Challenge through the Wrap up). Submit your responses for the **Assessment Questions and Wrap-Up Sections**. Answers should be thorough and put in your own words. We are looking for individual application and personalization of the information. Points will be awarded accordingly. The module is worth 10 points.

Direct Link: https://iris.peabody.vanderbilt.edu/module/rti01/

Disability Presentations



Students will be assigned to make class presentations. Depending upon the number of students enrolled in the section, either each student will sign up to present information about a specific disability, or 2 students will work together to prepare a presentation.

Presentation Requirements (5 minutes)

- 1. Briefly provide information about the disabling condition.
- 2. Provide general suggestions for teaching students with this condition.

- 3. Demonstrate a specific accommodation (e.g., multisensory learning, graphic organizer, mnemonic device, etc.)
- 4. Create a handout for the class.
- 5. Involve the class in the presentation (e.g., questions, guided notes, choral responding, brief activity).

Disabling condition _____

Date_

Name(s)

Disability:

0 1 2 Briefly provide information about the disabling condition.

- 0 1 2 Provide general suggestions for teaching students with this condition.
- 0 1 2 Demonstrate a specific accommodation (e.g., multisensory learning, graphic organizer, mnemonic

device, etc.)

- 0 1 2 Create a handout for the class.
- 0 1 2 Involve the class in the presentation (e.g., questions, guided notes, choral responding, brief activity).

0 - Not included in the presentation

- 1 Included in the presentation
- 2 Included in the presentation well developed or demonstrated

Comments:

Chapter 4 Quiz

May Due: Wednesday, May 04 at 9:50 pm

Learner Characteristics Accommodations Activity

May Due: Thursday, May 05 at 1:50 pm

In-class assignment. Turn in at the end of the period.

Disability Awareness Assignment

May 05 Due: Thursday, May 05 at 1:50 pm

Complete ONE of the following (you choose):

- 1. Family history analysis.
- 2. Personal interaction analysis.
- 3. Children's book analysis.

Analysis of Personal History

Summary of your inquiry

Most families have members who were born with obvious challenges, who were identified by the schools with a disability or disorder, or who became disabled in childhood or adulthood through physical or mental illness, accident, injury or aging. The purpose of this task is for you to learn more about those individuals and the history of your family's response to those persons. Interview your parents, grandparents, and other older relatives to find out as much as you can about these family members.

If you have a good relationship with a family member who has a disability or has a child with a disability, you might choose to interview them about the impact of that disability on their lives, their hopes, their dreams, their night choose to choose the product on what you

nignumares, their chailenges. Or you might choose to spend some time with them and reliect on what you learned that ties in with this class.

If you were identified as a student with a disability or were born with a significant physical difference or medical problem, you might choose to have a conversation with your parents about what it was like for them at the time you were identified and how they advocated for you and for themselves.

Provide a concise, clear summary of how you went about your inquiry **including** dates, times, persons interviewed or interacted with, methods for inquiry, questions asked, and what you learned. **(5 points) Reflection**

Provide a well-developed reflection on your inquiry and analysis of your findings. (10 points)

- 1. Describe your emotional, intellectual and behavioral responses to the exercise. How did the interview make you feel? What did it make you think? What did you want to do after conducting this interview?
- 2. What has been discussed in class that ties into what you learned in the interview? Make direct reference to how you have integrated new understandings and made connections with class lectures, discussions, readings, and in-class activities.
- 3. What did you learn about individuals with exceptionalities or cultural/personal response from completing this exercise?
- 4. How do others in your family view this person with a disability? What is your perception of disabilities? (2 point/bullet point)

Your writing should have only minor errors in writing mechanics, including spelling, punctuation, and grammar. Good sentence and paragraph construction should be present. People first language is always used. Times New Roman, 12 pt font, 1 inch margins, double-spaced.

Analysis of Personal Interaction with an Individual with Disabilities

Summary of Interaction

Provide a summary of an interaction with an individual with disabilities that you engaged in or observed. This interaction should have occurred within the last year. Provide information about when and where the interaction took place, who was involved in the interaction, and what happened. Describe the person with a disability that the interaction revolved around. Please use first names only or pseudonyms to protect the confidentiality of those involved.

Reflection/analysis of personal interaction

Describe your initial response to the interaction, and then dig deeper. Reflect on your own personal response to the interaction. What assumptions were challenged? What did you learn from the interaction? Consider how this interaction compares and contrasts with what you are learning about individuals with disabilities.

- 1. Describe your emotional, intellectual and behavioral responses to the interaction. How did this interaction make you feel? What did it make you think? What did you want to do after this interaction?
- 2. What has been discussed in class that ties into what you experienced in this interaction and the comments you've made? What was your personal reaction to the interaction or connections you made with what you've experienced or learned?
- 3. Do you think people would have a more positive attitude about people with exceptionalities if they interacted with this individual? If so, explain why? What negative attitudes or beliefs about people with disabilities do you think might be subtly or not so subtly reinforced?
- 4. What did you learn about individuals with exceptionalities from this interaction? What is your perception of disabilities?
- 5. Did you notice other peoples' reactions to this person? What were their perceptions of this person with a disability? (3 points/bullet point)

Your writing should have only minor errors in writing mechanics, including spelling, punctuation, and grammar. Good sentence and paragraph construction should be present. People first language is always used. Times New Roman, 12 pt font, 1 inch margins, double-spaced.

Analysis of Children's Literature*

*For this assignment, a list of children's literature that includes characters with disabilities can be found under content.

Please review one of the books on the list provided.

Summary of Analysis

The purpose of this assignment is to analyze how individuals with disabilities are portrayed in children's literature. Read the book and briefly summarize the plot. Using what you are learning about specific disabling conditions, analyze whether the information presented is correct. Reflect on how this book impacts your perception of disabilities and determine if this book would be appropriate for a disability awareness lesson in your classroom.

Analysis

Your analysis should include the following:

- 1. The title and author of the book.
- 2. A brief summary of the book. (3 points)
- 3. Describe your emotional, intellectual, and behavioral responses to the book. How did this book make you feel? What did it make you think? Did the book motivate you to do anything? (3 points)
- 4. Analyze whether the information presented about the disabling condition is accurate. Be specific in providing examples from the book and comparing the information in the book with information available about the disabling condition. (3 points)
- 5. Discuss how this book would influence children's perceptions of disability. (3 points)
- 6. Describe how you would use this book to teach about disabilities. Would you use this book in your class? If you would, explain why. If not, explain your reasons for not using the book. **(3 points)**

Your writing should have only minor errors in writing mechanics, including spelling, punctuation, and grammar. Good sentence and paragraph construction should be present. People first language is always used. Times New Roman, 12 pt font, 1 inch margins, double-spaced.

Practicum Contract Sheet

May 05 Due: Thursday, May 05 at 1:50 pm

Give the attached letter to your Cooperating Teacher and have the contract and confidentiality form completed and signed (5 points). You may turn these in during class, or submit them as pictures on learning suite.

Teacher Letter.docx <u>Download (plugins/Upload/fileDownload.php?fileId=92f11700-IFqi-AVdB-zG4D-2F319a1f483a&</u>pubhash=boDLbvPy1aWbAb6nbJ_De5eX8kq1EJKL91p1jcnwfQkEFDhXNqc5XovUDISFL-

- <u>2wzgHsnjzRj4pHYIWqbhZTOA==</u>)
 Confidentiality Agreement.pdf <u>Download (plugins/Upload/fileDownload.php?fileId=ec3da6ef-4Z4C-w6Aw-36F5-Qna716aff326&pubhash=E5UKoWkQ37h86yq6YW_EbnXCHUX-KPgrqxM80EKeKIs8RrNe2cp1Ig_o_zoFHEZForLAJB1hvUnuNpwfGYcPng==</u>)
- Field Assignment #1 Contract Sheet.pdf <u>Download (plugins/Upload/fileDownload.php?fileId=ea253ec1-OrvC-auov-7e2x-Pl87bb8b5483&pubhash=a0rDV1yBw2GEFkUUqAInyo9XbJdlH-UPWBaX162HVr-L9GnMI3VSLiTBUfNX8bBVsBEY4Y3dnmyZ0Fmbg5KeAg==)</u>

Chapter 10 Quiz

Мау	
05	Due: Thurso

Due: Thursday, May 05 at 1:50 pm

Chapter 6 Quiz

IU

Chapter 14 Study Guide



Due: Thursday, May 12 at 1:50 pm

As you read chapter 14, takes notes (can be numbered, bullet points, etc.) and submit them via LS. These notes should be in depth enough that someone who had not read the chapter could get a well-rounded understanding of the chapter from reading your notes. **(5 points)**

Chapter 11 Quiz

May 17 Due: Tuesday, May 17 at 1:50 pm

Related Services: Common Supports for Students with Disabilities

Мау	
17	Due: Tuesday, May 17 at 1:50 pm

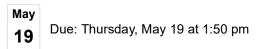
Teacher candidates will complete the IRIS online modules and submit answers to the assessment and wrap-up questions listed in the Assessment section of the module. To begin each module access http://iris.peabody.vanderbilt.edu/,

- 1. Click on "Resources" then "IRIS Resource Locator"
- 2. In the topics column click on "Related Services"
- 3. Click on "Modules"
- 4. Then click on "Related Services: Common Supports for Students with Disabilities."

Work through each phase of the module (from the Challenge through the Wrap up). Submit your responses for the **Assessment and Wrap-up Sections**. Answers should be thorough and put in your own words. We are looking for individual application and personalization of the information. Points will be awarded accordingly. The module is worth 10 points.

Direct Link: https://iris.peabody.vanderbilt.edu/module/rs/

Chapter 9 Study Guide



As you read chapter 9, takes notes (can be numbered, bullet points, etc.) and submit them via LS. These notes should be in depth enough that someone who had not read the chapter could get a well-rounded understanding of the chapter from reading your notes. (5 points)

Chapter 13 Quiz

May24Due: Tuesday, May 24 at 1:50 pm

By Study, By Faith

May26Due: Thursday, May 26 at 1:50 pm

Please summarize a few of your insights from watching the videos or reading the stories of women faculty.

Praise Notes

Мау	
26	Du

Due: Thursday, May 26 at 1:50 pm

Option 1:

Praise Notes

- 1. Create a praise note (2 points). One copy of your praise note template **must be submitted** to receive maximum points. The praise note should include spaces for:
 - a. The name of the student.
 - b. Describe the specific behavior.
 - c. Your signature
- 2. **Present 10 praise notes** to various students. **Keep a log** of who received the note (a variety of student names should be listed), the date, and the specific behavior that prompted the note. Use the template provided in the attachment. **(5 points)**
- 3. **Reflect in writing on this experience.** Specifically, reflect on the observed change(s) in your behavior and the student's behavior as a result of this experience. Share how you will apply what you learned from this assignment in your future classroom. **(3 points)**

0R...

Option 2:

Praise:Correction Ratio (4:1)

Teacher candidates will engage in a high rate of verbal praise through the course of the field experience.

- 1. **Record praise and corrections** over six 10-minute periods (for a total of 1 hour) using the template provided in the attachment. **(6 points)**
- 2. **Reflect in writing on this experience.** Specifically, reflect on the observed change(s) in your behavior and the student's behavior as a result of this experience. Share how you will apply what you learned from this assignment in your future classroom. **(4 points)** (See self-recording form in attachment for additional information)

Field Assignment #3 - PBS.docx <u>Download (plugins/Upload/fileDownload.php?fileId=c1e1e19b-UNXJ-rBh7-O7Cb-PDda2ef68383&</u> pubhash=7n0H5u8p7fQedo7SM0dOP7InO_LSzo0ZOFflv3_JPkPFHvbSMibmnxeqALn07WaBO01CkDny8hdA4f4I2t35w==)

Visit to the Resource Room



Due: Thursday, May 26 at 1:50 pm

The goal of this assignment is for you to experience a resource classroom. Schedule a visit to the school's resource room by contacting the teacher in advance. During your visit discuss with the teacher his/her roles and responsibilities for educating students with disabilities.

Write a **one-page reflection** that adequately covers the following topics:

- 1. Resource teacher roles and responsibilities for educating students with disabilities. (4 points)
- 2. Unique components of a resource teacher's responsibilities in comparison to what you know about a general education teacher's role. (2 points)
- 3. How this knowledge has provided insight into how you will interact with a resource teacher in your future school. (2 points)
- 4. Adequate depth of reflection. (2 points)

5. Format: Times New Roman, 12 pt font, 1 inch margins

The following are **optional** points you might consider discussing with the teacher and including in your one page reflection:

- 1. The teacher's background
- 2. The curriculum taught in the classroom.
- 3. The classroom environment.
- 4. The teacher's legal responsibility for educating students with disabilities in the classroom (IDEA, Section 504, NCLB, LRE, FAPE).
- 5. The teacher's role in collaborating with a grade-level team, participating on an IEP team, training paraeducators, communicating with others.
- 6. The pros and cons of the resource placement option.
- 7. How the teacher tracks and monitors progress.

This assignment is worth 10 points total.

Chapter 7 Quiz

May26Due: Thursday, May 26 at 1:50 pm

Practicum Written Report

May **31** Due: Tuesday, May 31 at 1:50 pm

- 1. Describe your moral/ethical and legal responsibilities for educating students with disabilities (consider the 6 components of IDEA). (4 points)
- 2. Analyze your response to working with students with learning problems during your field experience. (4 points)
- 3. Provide specific examples of how you felt or how you interacted with the student. (4 points)
- 4. Discuss how your feelings influenced your teaching. (4 points)
- 5. Describe your perceptions of disability, and analyze how the knowledge you have acquired and your experience working with your student have shaped your perception of disability. **Be specific. (4 points)**
- 6. Quality and depth of report. (5 points)

Format: Double spaced, Times New Roman, 12 pt font, 1 inch margins. Page length will not be graded, but if you answer each question thoroughly it should be *at least* a page long, probably more. Please proofread before submitting.

Behavior Management - SOS: HELPING STUDENTS BECOME INDEPENDENT LEARNERS

Мау

31 Due: Tuesday, May 31 at 1:50 pm

Teacher candidates will complete the IRIS online module and submit answers to the assessment and wrap up questions near the end of the module. To begin the module access http://iris.peabody.vanderbilt.edu/,

- 1. Click on "Resources" then "IRIS Resource Locator"
- 2. In the topics column click on "Behavior and Classroom Management"
- 3. Click on "Modules"
- 4. Then click on "SOS: Helping Students Become Independent Learners."

Work through each phase of the module (from the Challenge through the Wrap up). Submit your responses for

the **Assessment and Wrap-up Sections**. Answers should be thorough and put in **your own words**. We are looking for individual application and personalization of the information. Points will be awarded accordingly. The

module is worth 10 points. Direct Link: https://iris.peabody.vanderbilt.edu/module/sr/

Practicum Log

May 31 Due: Tuesday, May 31 at 1:50 pm

Note: This assignment is hard-copy

This assignment is worth a total of 30 points. The points are divided up as follows:

1. Background Information (5 pts.)

Fill out the information on the first page of the reflection log (your name, school, cooperating teacher, etc).

2. Date/Time, Location, and Activity (5 pts.)

Log the time you spent working with the student, the date, location, and activity in column 1 of the reflection log. Your total hours spent in your practicum setting need to be 10 hours, but each entry does not need to add up to 1 hour. You can have multiple entries per day. (.5 points per entry)

3. Learning Activity and Concerns (5 pts.)

Describe the learning activity and any learning characteristic you might observe for the student with whom you are working in column 2 of the reflection log. (1 point per entry)

4. List how or what you did to assist the child with the assigned learning activity (5 pts.)

In column 3 of the reflection log, list how you assisted the child you were working with and any accommodations you used. (1 point per entry)

5. List and reference an accommodation that addresses the concern (5 pts.)

In column 4, reflect on your experience working with the student and use your WETSKA book or other evidence-based source to find and reference at least one accommodation you could have used to help the student. (1 point per entry)

6. Completing 10 hours (5 pts.)

These points are contingent on the number of hours you completed. Use attached log and be sure to add up your hours to total 10 or more.

Field Assignment #2 - Practicum Log.docx <u>Download (plugins/Upload/fileDownload.php?fileId=5cde0088-</u> <u>bfmF-2Van-uCT1-MRb8dcfe617c&pubhash=BYjxStmV6oPSzP2LRkRJs_oyt72wC8HQfZfT4N_0SViiHMb-</u>0zdJW04yLzss9cSdgy lv-iDHmDMDiawuXfqYw==)

Church Accommodation Assignment

Jun Due: Thursday, Jun 02 at 1:50 pm

Please select one of the two case studies below, and write a one page response on how you could best support the needs of the leaders and parents. Be sure to cite two of the provided references. Include two specific accommodations, techniques, or attitudes from your cited references that could be used in the scenario as you formulate your response.

Case Study #1:

A Primary President comes to you with concerns about a child named Jose in Sunbeams who has recently been diagnosed with Autism. In his last ward, his parents were asked to just stay with him in nursery at all times. In his new ward, the parents and his leaders would like to see him more fully integrated with his peers without having to have his parents right beside him. Jose gets easily over stimulated with noises and people, he struggles with sitting in his seat longer than a few minutes at a time, gets extremely bothered when things interrupt the typical routine and has a tendency to throw small objects because he likes to watch as they move through the air.

The Primary President has a background in Journalism and does not even know where to begin on how to work with a child with a disability. She has come to you because of your training in education at Brigham Young University. She would like to know what she could do to help Jose successfully access Primary to his fullest

OR

Case Study #2:

A Primary President comes to you with concerns about an 8 year old child named Sterling who has difficulty reading and is frequently disruptive in class. In his last ward, his parents were asked to just stay with him through their meeting times. In his new ward, the parents and his leaders would like to see him more fully integrated with his peers without having to have his parents with him. Sterling gets bored easily and frequently refuses to read any of the class materials. He makes noises and bothers the kids who sit next to him for the majority of the time.

The Primary President has a background in Journalism and does not even know where to begin on how to work with a child like Sterling. Sterling's parents are also frustrated, and his mom is frequently seen leaving church crying because she does not know how to handle him and help his primary teacher. The parents and primary president have come to you because of your training in education at Brigham Young University. She would like to know what she could do to help Sterling successfully access Primary to his fullest extent possible.

Resources:

Scriptures

LDS Disability Resources: http://www.lds.org/topics/disability?lang=eng

Members with disabilities: http://www.lds.org/handbook/handbook-2-administering-the-church/selected-church-policies?lang=eng#21.1.26

Teaching The Spirits: http://education.byu.edu/media/watch/352

Advice for Dad: http://www.lds.org/tools/print/article/narrow/?lang=eng&url=/children/resources/tips/2012/0 Examples of some of the ways that the Church seeks to welcome and integrate members with disabilities: http://www.mormonnewsroom.org/article/disabilities

Teaching The Spirits video: http://vimeo.com/72974375

LDS Disability Specialist Calling: http://www.lds.org/callings/disability-specialist?lang=eng

Teaching, No Greater Call: https://www.lds.org/manual/teaching-no-greater-call-a-resource-guide-for-gospel-teaching?lang=eng

Final Case Study Part 2

Jun

07 Due: Tuesday, Jun 07 at 1:50 pm

Part 2 (5 points)

- 1. Describe how your practicum experience and working with students with disabilities affected your outlook and attitude toward this project and your future working with students with special needs (1 points).
- 2. Analyze **your response** to working with your partner. Provide **specific examples** of how things went, what you did, and how you interacted with each other (1 points). Be specific.
- Analyze your collaboration experience. What did each of you contribute to the process? Rate your contributions and your partner's contributions (1 to 5 scale 5 outstanding, 1 completely inadequate). Discuss your successes and/or challenges collaborating. Your final points will be dependent on the rating your partner gave you (0-3 points).

Final Case Study Part 1

Jun 07 Due: Tuesday, Jun 07 at 1:50 pm

This is a 2-part assignment.

(1) You will develop a hypothetical case study for your final project. You should draw on your experience in the school to complete this assignment. However, this case study project is hypothetical and is not a final report of

your field experience. This project provides an opportunity for you to synthesize learning. Because collaboration is essential for meeting the needs of diverse learning, **this is a collaboration project**. You will

work with a peer to complete this project (40 points).

(2) You will describe your perceptions of disability and analyze how your experience and the knowledge you have gained have shaped your perception of disability. You will also analyze your collaboration experience (5 points). (SEE "Final Case Study Part 2")

The following should be included in your final project and each answer for questions 2-7 should be accompanied with appropriate citations. This should be written in paragraph style, though bullet points are appropriate for the demographic section, and for any other section where they could help with clarification.

Include headings. Be detailed and thorough.

Format: Times New Roman, 12pt font, double-spaced, 1-inch margins.

Part 1 (45 points)

- 1. Demographic information for the student described.
 - a. Student's age, gender, grade (1 point)
 - b. Family background (1 point)
 - c. Experience in school (1 point)
 - d. Learner challenges/at-risk characteristics (1 point)
 - e. Student's interests (1 point)
- 2. Describe your **moral/ethical AND legal responsibilities** for educating students with disabilities (3 points). Be sure to cite specific laws as taught in CPSE 300 (1.5 points).
- 3. Describe the student's **disabling condition**. Which of the 13 special education categories will this child be serviced under? (1 point) Discuss how the condition impacts learning (3 points). Use appropriate citation (1 point).
- 4. Analyze the student's learning strengths (2 points) and limitations (2 points). Use appropriate citation (2 points).
- 5. Write a PLAAFP (Present Level of Academic Achievement and Functional Performance) for an academic or behavioral concern.
 - a. Assessment used to gain the following information (1 point)
 - b. Student strengths (1 point)
 - c. Student weaknesses (1 point)
 - d. Student's progress compared to the general curriculum/typical peers (1 point)
- 6. Develop an intervention plan using Tier 2 strategies for the area of concern.
 - a. Write a goal for student performance (1 point).
 - b. Plan what you will do (1 point) and what others can do (1 point) to meet the goal.
 - c. Describe how you will measure (1 point) and report progress (1 point).
- 7. Choose a unit topic (e.g., life cycle of a butterfly) and describe how you will use Universal Design for Learning to teach the unit: Specifically state how you will use multiple means of: Representation (1 point), Engagement (1 point), and Expression (1 point) for this unit.
- 8. **Describe how you will teach:** Describe 3 evidence-based classroom accommodations (1 point each) that will facilitate learning. Explain why your accommodations are appropriate given the classroom environment (.5 point each) and your student's profile (.5 point each). Cite the source for these accommodations (.5 point each).
- 9. **Quality of work:** Be thorough in your explanations and be mindful of writing mechanics and spelling. (5 points)

Final Case Study Presentation

VI

The oral presentation will consist of a description of the case study you designed in your final project. Please

include the following:

- 1. **Demographic** information for the student described.
- 2. Describe your **moral/ethical AND legal responsibilities** for educating students with disabilities. Be sure to cite specific laws as taught in CPSE 300.
- 3. Describe the student's **disabling condition**. Which of the 13 special education categories will this child be serviced under? Discuss how the condition impacts learning.
- 4. Analyze the student's learning strengths and limitations.
- 5. PLAAFP (Present Level of Academic Achievement and Functional Performance) for an academic or behavioral concern.
- 6. Intervention plan using Tier 2 strategies for the area of concern.
 - a. Write a goal for student performance.
 - b. Plan what you will do and what others can do to meet the goal.
 - c. Describe how you will measure and report progress.
- 7. **3 evidence based classroom accommodations** that will facilitate learning. Explain why your accommodations are appropriate given the classroom environment and your student's profile. Cite the source for these accommodations.

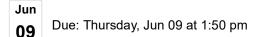
Total Time: 7 minutes 10 points

Attendance and participation

Jun 09 Due: Thursday, Jun 09 at 12:00 am

Points are based on attendance (including being on time and staying for the entire class), participation in class activities and discussions, and active attention during class.

Misunderstood Minds



Watch the video Misunderstood Minds (5 points). In the word document you submit be sure to include a sentence saying how much of the video you watched.

example: I watched the entire video

https://www.youtube.com/watch?v=0Buo5zpZMKE

Then visit the misunderstood minds website and do any two activities of your choice (the activities are under attention, reading, writing, and math and the links will say "try it yourself").

https://www.pbs.org/wgbh/misunderstoodminds/readingbasics.html

After doing the activities, submit a word document summarizing your experience with the activities (what you did, what thoughts you had about the experience, how this might pertain to your future students, etc). These don't need to be very long. :) (5 points).

Point Breakdown

Categories	Percent of Grade
Quizzes/Study Guides	20.37%
IRIS Modules	16.67%
Field Experience	24.07%

Course Assignments	18.52%
Final Project	20.37%

University Policies

Honor Code

In keeping with the principles of the BYU Honor Code, students are expected to be honest in all of their academic work. Academic honesty means, most fundamentally, that any work you present as your own must in fact be your own work and not that of another. Violations of this principle may result in a failing grade in the course and additional disciplinary action by the university. Students are also expected to adhere to the Dress and Grooming Standards. Adherence demonstrates respect for yourself and others and ensures an effective learning and working environment. It is the university's expectation, and every instructor's expectation in class, that each student will abide by all Honor Code standards. Please call the Honor Code Office at 422-2847 if you have questions about those standards.

Preventing Sexual Misconduct

Brigham Young University prohibits all forms of sexual harassment—including sexual assault, dating violence, domestic violence, and stalking on the basis of sex—by its personnel and students and in all its education programs or activities. University policy requires all faculty members to promptly report incidents of sexual harassment that come to their attention in any way and encourages reports by students who experience or become aware of sexual harassment. Incidents should be reported to the Title IX Coordinator at <u>t9coordinator@byu.edu</u> or (801) 422-8692 or 1085 WSC. Reports may also be submitted online at <u>https://titleix.byu.edu/report (https://titleix.byu.edu/report)</u> or 1-888-238-1062 (24-hours a day). BYU offers a number of resources and services for those affected by sexual harassment, including the university's confidential Sexual Assault Survivor Advocate. Additional information about sexual harassment, the university's Sexual Harassment Policy, reporting requirements, and resources can be found in the University Catalog, by visiting <u>http://titleix.byu.edu (http://titleix.byu.edu)</u>, or by contacting the university's Title IX Coordinator.

Student Disability

Brigham Young University is committed to providing a working and learning atmosphere that reasonably accommodates qualified persons with disabilities. A disability is a physical or mental impairment that substantially limits one or more major life activities. Whether an impairment is substantially limiting depends on its nature and severity, its duration or expected duration, and its permanent or expected permanent or long-term impact. Examples include vision or hearing impairments, physical disabilities, chronic illnesses, emotional disorders (e.g., depression, anxiety), learning disorders, and attention disorders (e.g., ADHD). If you have a disability which impairs your ability to complete this course successfully, please contact the University Accessibility Center (UAC), 2170 WSC or 801-422-2767 to request a reasonable accommodation. The UAC can also assess students for learning, attention, and emotional concerns. If you feel you have been unlawfully discriminated against on the basis of disability, please contact the Equal Opportunity Office at 801-422-5895, eo_manager@byu.edu, or visit https://hrs.byu.edu/equal-opportunity (https://hrs.byu.edu/equal-opportunity) for help.

Academic Honesty

The first injunction of the Honor Code is the call to "be honest." Students come to the university not only to improve their minds, gain knowledge, and develop skills that will assist them in their life's work, but also to build character. "President David O. McKay taught that character is the highest aim of education" (The Aims of a BYU Education, p.6). It is the purpose of the BYU Academic Honesty Policy to assist in fulfilling that aim. BYU students should seek to be totally honest in their dealings with others. They should complete their own work and be evaluated based upon that work. They should avoid academic dishonesty and misconduct in all its forms, including but not limited to plagiarism, fabrication or falsification, cheating, and other academic misconduct.

Devotional Attendance

Brigham Young University's devotional and forum assemblies are an important part of your BYU experience.

President Cecil O. Samuelson said, "We have special and enlightening series of devotional and forum assemblies...that will complement, supplement, and enrich what will also be a very productive period in your

classrooms, laboratories, and libraries. We look forward to being with you each Tuesday...and hope that you will regularly attend and bring your friends and associates with you...A large part of what constitutes the unique 'BYU experience' is found in these gatherings where the Spirit has been invited and where we have the opportunity to discuss and consider things of ultimate worth and importance that are not afforded to the academic community on almost any other campus" (from the address "The Legacy of Learning", 30 August, 2005). Your attendance at each forum and devotional is strongly encouraged.

Schedule

Date	Column 1	Column 2
Week 1		
T Apr 26 Tuesday	Introductions Course overview Special Ed Foundation: Teaching in Today's Classrooms IEPs and 504 Plans	
	Person First Language Prereferral to Special Education RTI Discuss RTI-IRIS Module Discuss Disability Awareness Assignment & Field Experience	
Th Apr 28 Thursday	Discuss Disability Presentations Learners with Low Incidence Disabilities Videos	Read Chapters 1 & 3 Complete Ch. 1 Quiz and Ch. 3 Study Guide
Sa Apr 30 Saturday		
Week 2		
T May 03 Tuesday	Learners with High and Low Incidence Disabilities Presentations	Read Chapters 4 & 5 Complete Ch. 4 Quiz and Ch. 5 Study Guide Disability Presentations
W May 04 Wednesday		
Th May 05 Thursday	Learner Characteristics Accommodations In-Class Activity Instructional Strategies IEP Process	Disability Awareness Assignment Read Chapter 10 and complete the Quiz

ו*ו*כמע איב ו סוע*ה* רמונו, py. ו-40

Addressing Learning Problems

Week 3		
T May 10 Tuesday	Educating Peter	Read Chapter 6
	Diverse populations	Complete Ch. 6 Quiz
Th May 12 Thursday	Math Instruction for Individuals with	Read Chapter 14
	Disabilities	Complete Ch. 14 Study Guide
	Dr. Morris	Read WETSKA Part III: What Every
	Impact on the family/collaborative strategies	Good Teacher Should Know
Week 4		
T May 17 Tuesday	Discuss Visit to the Resource Room	Read Chapter 11
	Assignment	Complete Ch. 11 Quiz
	Social/Behavioral Accommodations	IRIS Module on Related Services
	Discuss Praise Notes Assignment	
Th May 19 Thursday	Reading Instruction for Individuals with	Read Chapter 9 and write a Study
	Disabilities	Guide
	Dr. Cutrer	WETCKA Dt. 2. According Learning
	Assessments Pt. 3	WETSKA Pt. 3. Assessing Learning
Week 5		
T May 24 Tuesday	Gospel Perspective on Disabilities	Read Chapter 13 and complete Ch.
	Video - Special Challenges	13 Quiz
	Accommodations for Content areas	Read WETSKA Part II, pg. 41-79
	Resource Room / Self-Contained	
Th May 26 Thursday	Discuss Behavior Management and	Read Chapter 7
	Collaboration	Complete Ch. 7 Quiz
	Collaboration	Praise Notes and Resource room visit
	Lesson accommodations	due
	By Study, By Faith	
Week 6		
M May 30 Monday	Memorial Day	
T May 31 Tuesday	Field Experience learning	Field Experience Written Report and
	Collaboration for Final Draigat	Log

https://learningsuite.byu.edu/view/wmB-qnfYga1x.html#instructorInfor...

	Collaboration for Final Project	IRIS Module: SOS Behavior
Th Jun 02 Thursday	Front of the Class	Potluck snacks
	Collaboration for Final Project	Church Accommodation Assignment
Week 7		
T Jun 07 Tuesday	Class Presentations	Final Projects due before class for everyone Student Ratings
Th Jun 09 Thursday	Class Presentations	Misunderstood Minds (can be submitted anytime before this date)
Week 8		
T Jun 14 Tuesday	Spring Exam Preparation (06/14/2022 - 06/14/2022)	
W Jun 15 Wednesday	First Day of Spring Final Exams (06/15/2022 - 06/16/2022)	
Th Jun 16 Thursday		